

CBFI Compensation Plan 2024-2033

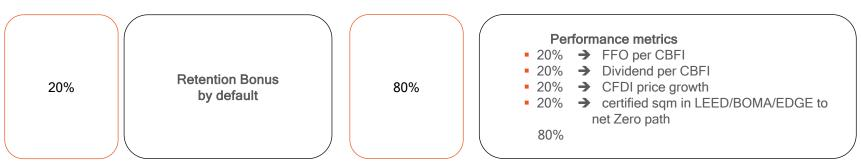
February 2024

Characteristics of the 2024-2033 Plan

Basic Features

- The issuance is equivalent to 5% of the CBFIs in circulation.
- Annual issuance: 10% of the plan.
- Duration: 10 years.
- If in any given year, the CBFIs available for distribution are not issued, they will be kept in a recovery bag and may be issued in the following years, achieving the respective metrics, with an annual limit of no more than 20% of the CBFIs of the plan.
- The plan will be governed by the independent members of the Nominations and Compensation Committee and approved by the Technical Committee for the annual allocation.
- Assigned CBFIs are released for three years from the year following the assignment.

Composition of the Plan





Definitions

- 1. FD FFO/CBFI The term FD FFO/CBFI shall be defined as the funds from the Operations divided by the number of CBFIs outstanding, plus CBFIs issued under the plan, excluding CBFIs that were authorized by the plan but have not been issued.
- 2. FD D/CBFI The term FD D/CBFI refers to dividends and distributions paid (from taxable gain and capital returns) divided by the number of CBFIs outstanding, plus CBFIs issued under the plan, excluding CBFIs that were authorized by the plan but have not been issued.
- 3. Growth in the Price of the CBFI understood as the increase in percentage of the price of the CBFI, against the close of the price as of December 31 of the previous year.
- 4. **ESG Objective -** understood as the increase in percentage of ABR certified under LEED, BOMA or EDGE schemes, on its way to being a net zero carbon portfolio. The ultimate goal is to reach LEED zero and EDGE Zero levels by 2050.



CBFI emission targets and percentages for each metric

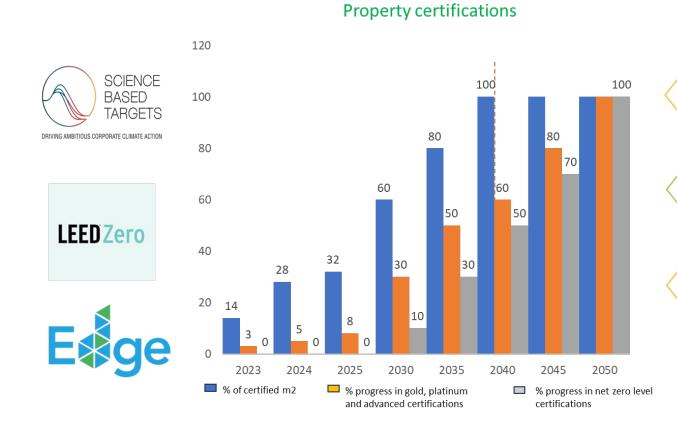
FFO por CBFI		Dividendo por CBFI	
∆ Pbs sobre Inflación	Cobertura de Plan	∆ Pbs sobre Cobertura Inflación de Plan	
100	20%	0 20%	
200	40%	50 40%	
300	60%	100 60%	
400	80%	150 80%	
500	100%	200 100%	

Crecimiento precio CBFI		Métrica A	Métrica ASG	
Δ vs cierre anterior	Cobertura de Plan	% cumplimiento anual	Cobertura de Plan	
1%	10%	80%	20%	
5%	50%	90%	40%	
10%	100%	100%	60%	
15%	150%	110%	80%	
20%	200%	120%	100%	



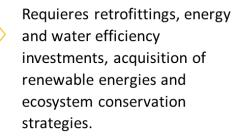
NET ZERO STRATEGY 2050





By 2040 the entire portfolio must be certified EDGE or LEED

By 2050 the entire portfolio Will be certified LEED ZERO or EDGE ZERO.



The EDGE certification, includes embeded carbon

